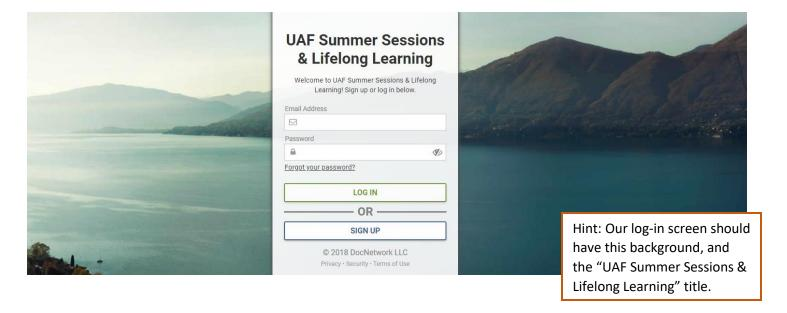
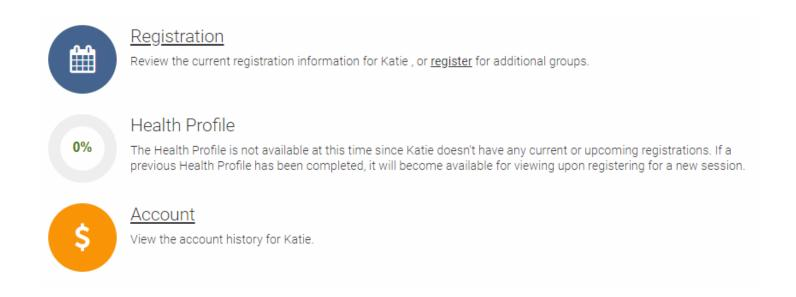
## CampDoc Registration How-To

## 1. Sign in to CampDoc.

If you are new to CampDoc (we implemented it starting with our 2018-2019 educational tours), navigate to our organization's CampDoc site. This can be found at <a href="http://app.campdoc.com/register/uaf">http://app.campdoc.com/register/uaf</a>. Create an account using an email you check frequently. This will be the email Summer Sessions will be contacting you through.



Your CampDoc account is broken down into 3 main categories. Start with Registration.



## 2. Register for your tour

CampDoc was developed for organizing various children's camps, so many of the features you see will have that in mind. We are also using our CampDoc for summer camps here at UAF, so you will see a few options when searching for registrations.

If you are registered for tours, they will show up in the Registration window. If there are no registrations, your screen will appear like this:



Click "Register for a new session" to browse the available tours. For our educational travel, you will need to select "Adult" in the Grade Level drop-down.

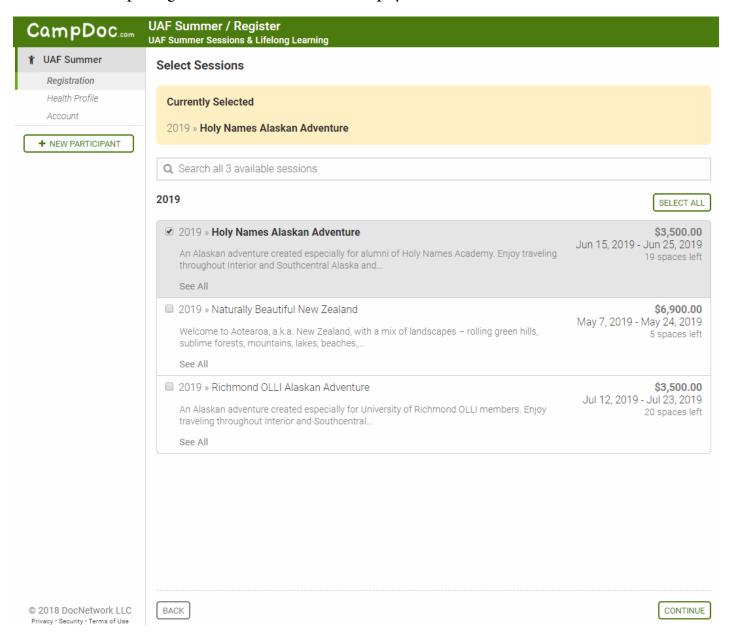


When navigating through your registration, be sure to scroll down and select "Continue" to continue to the next selections.



Select the trip from the available options. Only trips with space available will show up in this list.

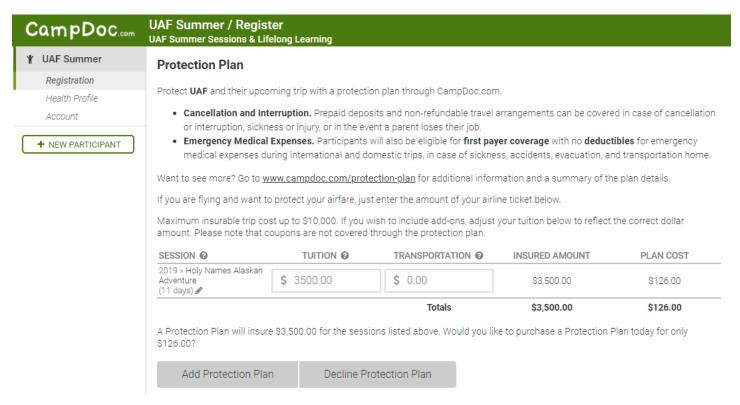
You can sign up for more than one tour, but beware! Your Account will reflect the payment due for ALL trips, regardless of the due-date for payment.



You will be asked whether or not you would like a "Protection Plan" added to your trip. This is completely optional. Although this plan is less expensive than others, it has its limitations. We strongly suggest that you get travel insurance, but recommend that you check with your travel agent to consider all available options.

You can add CampDoc's protection later if you choose to do so. Please note: this insurance is not offered by us at Summer Sessions so we cannot help you with any account-related questions.

You can find out more information about it by following the link <a href="https://www.campdoc.com/protection-plan">www.campdoc.com/protection-plan</a>.

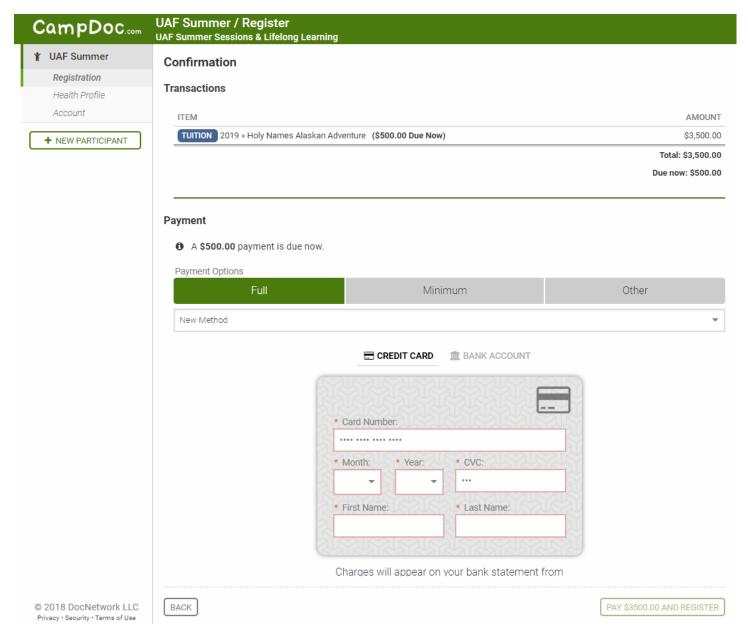


UAF Summer Sessions is not responsible for any changes to travel to and from the locations of the tour. UAF does not offer travel insurance.

Travel insurance is always recommended for any travel out of the United States. There are several ways to purchase coverage. Some credit card companies insure trips that are purchased with their card. Another option is to check with a local travel agency.

## 3. Payment

In order to save your place on the trip, you will need to put down a \$500.00 deposit. CampDoc allows you to pay with your credit card like you would at other online storefronts. Carefully navigate the Payment Options tab to the amount you wish to pay.



CampDoc will encrypt and save your credit card information so you can use the same card for multiple payments, or easily get refunds to the cards on file.

When you enter your credit card info, the window will expand to allow you to put in your address. Be sure to scroll down and fill in ALL of the required information.

The Address information sometimes asks for you to 'Confirm' the information before you are able to hit the "Pay" Button.

	·
* Street Address	
Enter a location	
Address Line 2 (Optional)	
Apartment, suite, unit, building, etc.	
City	State/Province
Postal Code Country	
CANCEL	CONFIRM

And that's it! Now you should be able to access your Heath Profile and start filling in the important information we will need for you on your trip.

Required fields:

At least one Emergency Contact

Medical Insurance policy number and Phone number

Passport Info

Allergies and Medications

If you have any questions regarding CampDoc, please don't hesitate to call us at (907)474-7021 or email us at summer@alaska.edu